
Technical Specifications - Theatre



Updated April 2023

Curve and LTT cannot be held responsible for any costs incurred resulting in information, assumptions or omissions from this document. It is the responsibility of the visiting company to check critical dimensions before commissioning scenery. Please check the availability of equipment before planning productions around it.

Contents

Contact Details	3			
Seating Capacity	3			
Access	3			
Stage Information & Dimensions	3			
Flying	4			
Stage Equipment	4			
Orchestra Pit	Error! Bookmark not defined.			
Stage Management	5			
Control Rooms	5			
Wardrobe	6			
Dressing Rooms	(
Lighting	7			
Touring Company & Outside Broadcast Lighting Power	7			
Lighting Control	7			
Dimmers				
Permanent FOH LX Rig	ε			
Profile Stock				
Fresnel Stock				
Pebble Convex Stock	ε			
PARs	ε			
Cyclorama / Floods Stock	Error! Bookmark not defined			
Sound				
Mixing Desk & Racks				
House Sound Rig				
How to Find Curve	10			
Appendix A – Equipment for Hire				
Stage Equipment for Hire	11			
Lighting Equipment for Hire	Error! Bookmark not defined			
Sound and Comms equipment for hire	12			
Various microphones and radio microphones available on request	12			
Appendix B - Seating Plan	13			
Appendix C – Fly Plot				

Contact Details

All queries from visiting companies or anyone wishing to hire one of our spaces should initially be directed to:

technical@curvetheatre.co.uk 0116 242 3586

Curve Theatre Ticket Office 0116 242 3595
Rutland Street Reception 0116 242 3560
Leicester

www.curveonline.co.uk

LE1 1SB

Seating Capacity

Stalls 670 Circle 297 Total 967

The following number of seats will need to be removed in the stalls reducing the seating capacity by:

Sound Desk at the centre of the rear stalls
 13 seats

Orchestra pit (small) in place of row A
 17 seats

- Orchestra pit (medium) in place of rows A & B 37 seats
- Orchestra pit (large) in place of rows A, B & C 60 seats

If you require seats to be held off sale, you must notify us as far in advance as possible. We may not be able to hold seats once they are on sale. (See Appendix B for the Seating Plan).

Access

Curve has two adjacent loading bays, accessed via Vestry Street (off Humberstone Gate – LE1 1WJ) each large enough to accommodate 13.7m / 45ft trailers. The doors are approximately 1.2m / 4ft above street level and give flat access to the stage and workshops.

We cannot always accommodate trailers staying on the doors after the fit-up or arriving early for the get out, please call to discuss your needs.

Please note that access to the Stage is across the Foyer area so barriers must be in place for get in/out and therefore the foyer will form part of the CDM area.

The stage left wall is an acoustic shutter which can be raised to allow clear access to the stage for scenic items and equipment.

Stage Information & Dimensions

The stage floor is flat and finished in 22mm MDF. It can be screwed into and painted as necessary but must be reinstated as part of the get out to matt black at a cost to the visiting company.

The floor is modular, and sections can be removed if traps are required, and it has a working load limit of 750kg per square metre or point load of a 300mm x 300mm square of 450kg maximum. If you need to remove floor sections, please discuss this with us in advance of your arrival.

Proscenium width
Proscenium height
Setting line (safety curtain) to back wall (shutter)
Front of stage to back wall (shutter)
Centre Line to side mobile frames
15300mm
14800mm
15900mm
12900mm

Centre Line to side walls

Proscenium to side walls

Height to first technical gallery

Height to underside of grid

Maximum out dead (height to underside of bars)

13500mm

8400mm

19200mm

17800mm

See Appendix D and E for Plan and Section of the Stage and Auditorium (not to scale). Full copies of the plans are available on request.

Flying

We have a power flying system in the theatre, controlled by Stage Technologies Chameleon 5 system, normally operated from the SL flyfloor but the control can be moved to stage level if required. The maximum speed for all of the bars is 1200mm/s (apart from bar 2 which has a maximum speed of 1600mm/s).

All bars are 48mm diameter 16600mm long with extensions up to 17800m and have a maximum rating of 500kg (Uniformly Distributed Load), maximum 100kg/m, apart from where specified.

- 4 front of house bars (DS of the safety curtain, over apron)
- 57 cross stage bars
- 3 upstage bars (bar length 14000mm) please note these are used for storage if required to be used please get in touch to discuss.
- 2x up/downstage bars per side (5200mm long each with a maximum UDL 350kg)

The maximum out dead for all the bars is 17800mm.

In addition, there are 10 point hoists (310kg SWL) available. These can be moved at a cost to the visiting company.

Rolling beams are available for rigging chain hoists (NB hooks do not fit through the grid so motors have to be rigged 'motor down').

The safety curtain is operated from DSL.

Please see separate Fly Plot for full details (Appendix C).

Stage Equipment

2 x Genie GR 20 (Valid IPAF required for use)

1x Large Tallescope (platform height 9300mm)

1x Medium Tallescope (platform height 7900mm)

(Please note access equipment is shared between both venues)

In accordance with current AAP guidelines, Tallescopes with a person in the basket may only be moved during focus sessions and must have 3 ground staff.

3 pairs of black wool serge legs, ungathered 8900mm x 2500mm 6 black wool serge borders, ungathered w. conduit pocket 18400mm x 4000mm

1 pair of black wool serge half tabs, ungathered 8500mm x 8500mm

There is also a selection of braces, stage weights, conduit and scaffold tube. Various hard masking is available – please contact us for details and availability.

Please see Appendix A for a list of other equipment available for hire.

Orchestra Pit

The first three rows of the auditorium are built on removal platforms and can be removed to create an orchestra pit that can accommodate a maximum of 25 players (approximately).

Large Pit (up to 25 players) requires removal of rows A, B & C Maximum Large Pit Size 15m wide x 5.5m deep (at deepest point)

Medium Pit (up to 20 players) requires removal of rows A & B Maximum Medium Pit Size 15m wide x 4.6m deep (at deepest point)

Small Pit (up to 12 players) requires removal of row A Maximum Small Pit Size 15m wide x 3.75m deep (at deepest point)

The maximum number of players has been factored on 1.5m diameter playing space per player and we recommend that the theatre drawings are used to determine the correct pit size for your production.

The elevator has a SWL of 5850kg. The dynamic load is 150kg/sqm and 750kg/sqm static.

Height from Auditorium floor to Stage 800mm Height from Pit floor to Stage 2800mm

Under Stage pit floor area 15400mm wide x 2670mm deep (approximately)

Stage Management

Our prompt desk can be situated DSL, DSR, USL, USR or in the control room at the rear of the stalls (behind a closed window).

It has a 16-way cuelight system as well as tannoy and house light control.

There are 2x 7" monitors for the stage and a patchable infra-red camera on the desk itself. Larger screens are available on request.

The stage monitor camera is rigged on the circle front along with the infra-red camera and source. All are patchable.

MD Monitors can be provided on the circle if required – please discuss this in advance.

Communication to all parts of the theatre via a 20-way clear com 4 channel wired system.

Show relay goes to all dressing rooms and corridors.

Control Rooms

These are situated at the rear of the stalls as follows: LX (aud centre right), Sound (aud centre left – small window), DSM (aud right), Audio description room (aud left).

The sound mix position is in the centre of the last two rows in the stalls and requires 13 seats to be removed. This must be agreed at contract stage.

There are followspot positions at the rear of the circle.

Wardrobe

There is a laundry and drying room with 2 washing machines and 2 dryers that are all coin operated.

There is also 1x twin tub washing machine, a drying cabinet, iron and ironing board available for visiting companies to use.

All wardrobe and laundry facilities are shared between the studio and theatre visiting companies.

Dressing Rooms

	Room	Capacity	Total	Notes
	Brunger & Cleary	5		
Substage	Dalaman			
	Delaney	5		
			10	
Ground Floor	Orton	2		Accessible dressing room /Company Office
	Laundry			
	Wardrobe Maintenance			
			2	
First Floor	Bricusse	6		
	Estefan	6		
	Williams	6		
	Kane	4		
	Lloyd Webber	2		
	Sondheim	2		
	Walker	6		
			31	
Second Floor	Khan	8		
	Townsend	8		
			16	
		TOTAL	60	Including Band

Dressing Rooms are shared between the Theatre and Studio. Please contact us to check availability.

Lighting

Touring Company Power

We have 400amp 3 phase DSR with powerlock connections. This panel breaks down into 125/3ph, 63/3ph and 2x 32/3ph supply. All supplies have individual overload protection. A Global Variable RCD protects the 400A incoming supply.

In house distro is available for further smaller power options. Please contact to discuss your power requirements.

Recommended 15m cable to on stage from location of power via 1x Cable pass route.

63/3ph USC Grid - Variable RCD.

A 200A Powerlock supply is located in USR crossover lobby. This supply is shared with the Studio with priority given to the Studio. This panel breaks down into 1x 125A 3Ph, 1x 63A 3Ph and 2x 32A 3Ph supply. All supplies have individual overload protection. A global variable RCD protects the 200A supply. 10m Cables are required to get onto USL corner of the stage, via 1x Cable pass route.

Lighting Control

1x ETC Gio@5 24K

1x ETC ION 12k back up

2x DMX tie lines run from the LX control room to all areas of the theatre and are available via a programmable ETC net3 Gateway. Additional tie lines can be installed, please contact in advance with your control requirements.

A VLAN is in place if you require Ethernet tie lines. These connect the Lighting Control Box, DSR Distro Location, Stalls Production Desk Position and Circle Front. If you are wishing to use more than specified, please contact in advance.

NB – If you are touring an ETC Net3 desk and you wish to use our in house control system, please contact us prior to arrival as setup will need to be discussed around the buildings current system.

Dimmers

All our dimmers are ETC Sensors with dual CEM+ modules (schematic available on request).

- 58 circuits across FOH bridges and rear gallery
- 24 circuits across the circle front
- 50 circuits across the FOH galleries and slips
- 24 circuits in the orchestra pit
- 36 circuits servicing the pros booms
- 132 circuits at ground level on stage
- 204 circuits across the SL and SR galleries
- 36 circuits in the forestage grid servicing the FOH flying bars
- 144 circuits in the grid servicing the over stage flying bars

Sockets including hard power are 15A and/or Socapex. 32A Sockets are available for 5Kw dimmed or relayed circuits.

Permanent FOH LX Rig

Bridge One 20x 750w ETC Source 4 zoom, 15/30° Bridge Two 20x 750w ETC Source 4 zoom, 15/30°

3x 2.5k HMI Robert Juliat Aramis follow spots positioned on the rear gallery.

Profile Stock -

- 10x Iris for Robert Juliat 710
- 10x Gobo holders for Robert Juliat 710 to take size A gobos
- 48x 750w ETC Source 4 body only
 - 28x 19° ED lens for above
 - 32x 26° ED lens for above
 - 24x 36° ED lens for above
 - 8x 50° ED lens for above
- 10x 10° 750w ETC Source 4
- 8x 14° 750w ETC Source 4
- 40x 25/50° ETC Source 4 zoom

Fresnel Stock

- 10x 1k Robert Juliat Lutin Fresnel
- 12x Strand Bambino 5K Fresnel

Pebble Convex Stock

- 20x 2.5k Robert Juliat 329 PC
- 18x 1k Robert Juliat Lutin PC

PARs

- 32x long nose black double lock Par 64 scroller cans (various lamps available)
- 60x longnose black standard lock off Par 64

CYC Lighting

14x ChromaQ Colorforce 72 Mk 1

Sound

Mixing Desk & Racks

The mixing position has up to 96 ways of patchable analog audio.

The four corners of the stage each have 8 dedicated audio tie lines. All patch panels consist of Audio, Speaker, CCTV, Comms and Data tie lines and run to a central Comms / Amp room substage.

The desk is a Yamaha O1v96.

The FOH rack contains:

- 1 x Mac Mini and Screen (with Qlab 3+4 installed) and network access to R1 (amp control)
- 1 x CD player
- 1 x Rosendahl Nanoclock

House Sound Rig

- 4x D&B Q7 circle cover (D12 amps)
- 2x D&B Q7 Centre (D12 amp)
- 8x D&B Q1 Stalls (D12 amps)
- 4x Q-subs (D12 amp)
- 2x B2 subs (D12 amp)
- 8x E0 surrounds, 2x L / 2x R, stalls and circle levels, (D6 amps)
- 4x E0 rear, L / R, stalls and circle levels, (D6 amps)
- 6x E0 front fills (D12 amp)
- 2x E8 Stalls fill (D6 amp)

Please see Appendix A for equipment available to hire.

How to Find Curve

Arriving by Car

Southbound

Leave the M1 at Junction 22 and follow signs for City Centre.

Northbound

Leave the M1 at Junction 21 and follow signs for City Centre.

Arriving by Bus

The main bus drop off is just a 2 minute walk from the front doors of Curve.

Arriva and First Bus services Leicester can be contacted on: 0871 200 22 33

National Express buses arrive and depart at St Margaret's bus station. Contact: 08717 81 81 78

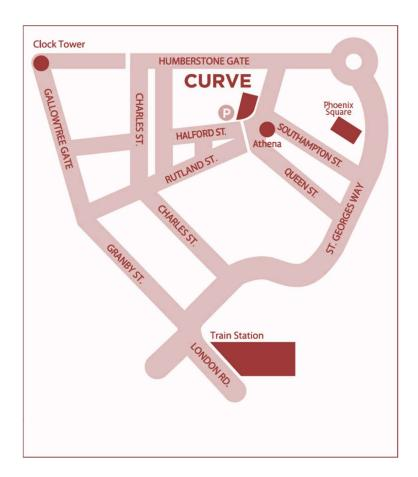
Arriving by Train

Regular services run to and from Leicester from Monday to Sunday. The station is approximately 10mins walk from the theatre. Contact National Rail Enquiries on: 08457 48 49 50

Parking

There is no private car parking on site, but Rutland Centre NCP car park is next door and costs £4.70 to park all day (please get your ticket validated at Curve Café Bar). Sat Nav users should use LE1 1TQ for Rutland Centre NCP.

The loading bays are accessed via Vestry Street, off Humberstone Gate (use LE1 1WJ for Sat Nav).



Appendix A – Equipment for Hire

The following is available to hire from Curve. Please contact us for details and availability.

Stage Equipment for Hire

Grey BP (Back Projection) screen
 White Cyclorama
 Black sharkstooth gauze
 White sharkstooth gauze
 White sharkstooth gauze
 17000mm x 8500mm
 16500mm x 8500mm
 16500mm x 8500mm

- A selection of other cloths older full black, masking etc
- Harlequin black cascade dance lino to cover main stage area Please Note – It is the visiting company's responsibility to ensure that all equipment, props, scenery, costume / footwear is suitable for use on a dance floor and will not damage it in any way. The visiting company will be responsible for replacing the dancefloor should any damage occur. Please contact the technical office or Duty Technician if you have any concerns.
- Various sizes of steeldeck (plus various legs and treads)
- Various truss available

Lighting Equipment for Hire

- 2 x Avolite ART2000, 48 dimmers, all socapex outlets and patch bay.
- 38x Source 4 Lustr 2 LED Fixed Degree Profiels (Lenses shared with fixed stock in main tech spec)
- 24x Robe Esprite Fresnel Wash
- 6x Robe Esprite Profile
- 14x Robe Spiider
- 10x VL11000 TSD
- 10x VL4000 Profile

Hire of intelligent fixtures will include a minimum of a 4 hour labour call for equipment servicing / preparation.

- 1x MDG Atmosphere
- 2x Look Solutions Unique 2.1
- 2x Look Solutions Cobra

Various miscellaneous hardware and bases available for rigging

11

Sound and Comms equipment for hire

Please check for availability

1 x Digico SD10 with T functionality 1x Yahama M7CL, 48 channel digital desk 1x Yamaha DME 64 processor

1 x SD Rack populated with analog mic/line inputs and outputs

1 x SD Rack populated with analog mic/line inputs and outputs and an aviom monitoring system (Pit rack)

4x D&B E8s 2x D&B E12s Genelec 8020s (powered monitor speakers) Genelec 8030s (powered monitor speakers) 2x Meyer USW powered subs 8x Meyer UPA 1-c speakers

Various boom mic stands, low stands, clamp mic arms and quick-lok round base straight stands (pump)

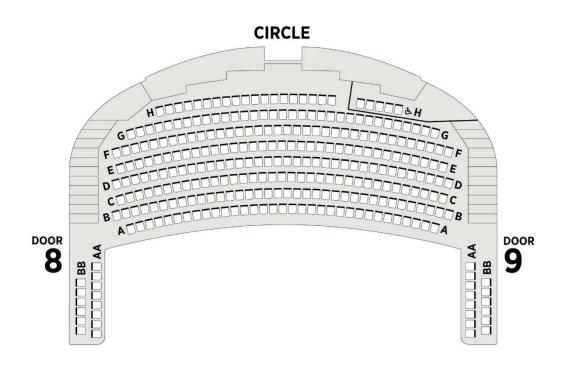
20x RAT stands 1x Grand Opera RAT conductor's stand

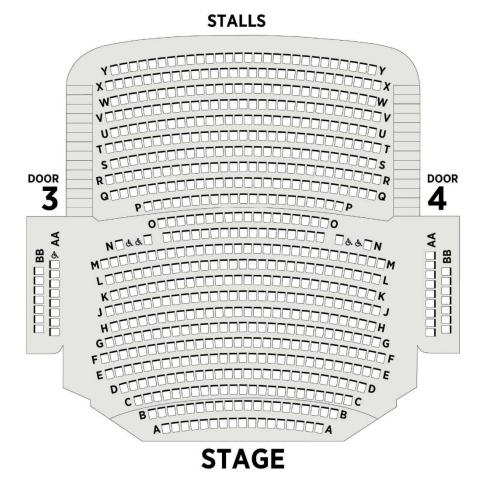
10x Clearcomm Free Speak II digital wireless comms packs 4x Telex wireless comms packs

16o/p's Qlab System

Various microphones and radio microphones available on request

Appendix B - Seating Plan





Appendix C – Fly Plot

LINE	MM	NOTES	LINE	MM	NOTES	
FOH 1	-4040	Forestage Bar	137	8695		
FOH 2	-3250	Forestage Bar	138	8895		
FOH 3	-2440	Forestage Bar	139	9335		
FOH 4	-1850	Forestage Bar	140	9520		
101	410		141	9730		
102	810	(usual house tab position)	142	9930		
103	1010		143	10130) (a) (b) (c) (c) (c) (c) (c) (c) (c) (c) (c) (c	
104	1210		144	10330		
105	1410		145	10530	20 27	
106	1610		146	10730		
107	1810		147	10930	20 27	
108	2010		148	11130		
109	2210		149	11530	2	
110	2410		150	11930		
111	2855		151	12130	20 17	
112	3055		152	12570		
113	3255		153	12770	20 27	
114	3455		154	12970		
115	3655		155	13370	2	
116	3855		156	13570		
117	4055		157	13770	2	
118	4255		158	14150	14m long	
119	4455		159	14350	14m long	
120	4655		160	14550	14m long	
121	4855			Up / Downstage Bars		
122	5055		301		5.2m lonmg /UDL 350KG	
123	5255		302		5.2m lonmg /UDL 350KG	
124	5455		303		5.2m lonmg /UDL 350KG	
125	5655		304		5.2m lonmg /UDL 350KG	
126	6095			Point Hoists		
127	6295		501		310kg SWL	
128	6495		502		310kg SWL	
129	6695		503		310kg SWL	
130	6895		504		310kg SWL	
131	7095		505		310kg SWL	
132	7295		506		310kg SWL	
133	7495		507		310kg SWL	
134	7895		508		310kg SWL	
135	8295		509		310kg SWL	
136	8495		510		310kg SWL	

All bars are 16.6m long with extensions up to 17.8m and have a maximum rating of 500kg (Uniformly Distributed Load), maximum 100kg/m, apart from where specified.

All dimensions in mm are measured from the US edge of the Safety Curtain (including FOH Bars)